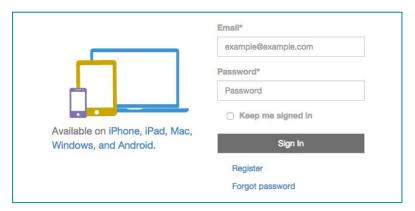
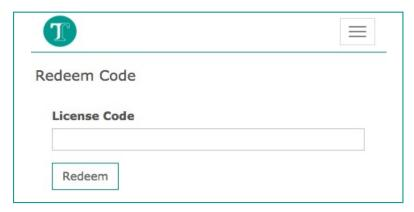
Using a License Code to Acquire an eText.





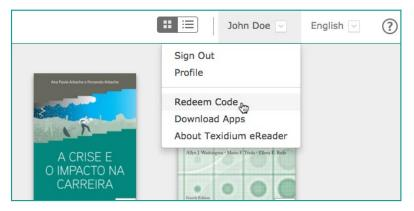
1 Sign in to Texidium.

Sign in at **reader.texidium.com**. If you do not have a Texidium account, first click **Register** and fill out the registration form.



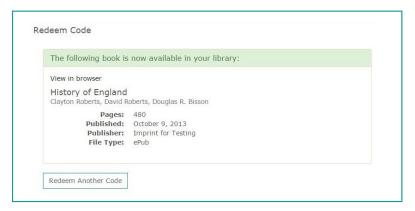
3 Enter your code.

Enter an eTextbook license code, and then click Redeem.



2 Go to the Redeem Code page.

In the Options menu (next to your name), click Redeem Code.



4 Enjoy your books.

Redeeming a code adds the corresponding eText to your Library. You are given the option to open the eText in your browser or redeem another code.